



An unlimited design palette with the construction benefits of precast concrete.

InBrick from PGH Bricks & Pavers is an innovative inlay brick system that embeds genuine clay brick tiles into precast concrete panels, bringing the look, feel and durable aesthetic of brick to the inherent construction benefits of precast concrete.

This convenient solution is considerably faster than traditional brickwork due to its offsite prefabrication, allowing for faster construction times onsite, saving you valuable time, money and manpower. Depending on your project, InBrick can be used for both structural and non-structural purposes, with its design flexibility giving you the ability to create truly original buildings.



Key benefits

The product for faster and smoother project completion.


- Greater design flexibility with a range of colours, sizes and textures
- Achieves an authentic brick look and feel
- Accommodates arches, headers, soffits and multiple coursing patterns
- Ideal for a variety of project applications precast, tilt-up or cast in place
- Ideal solution for projects with challenges on site
- Patented single liner technology for higher production efficiencies
- No additional labour or post-installation surface treatment required



Discover the InBrick™ Core Range

Offering the ultimate in design flexibility

There is no limit when it comes to the styles you can create with InBrick. Available in an extensive and truly beautiful range of colours, textures and sizes, architects and designers now have a highly considered palette to play with when producing stunning brickwork. And because InBrick is real brick and the colour is 'fired in', you'll always have rich, consistent and durable colour to withstand the test of time.



Alfresco





Espresso



Truffle



Urban Blue Alfresco



Vino

Altitude



Apollo



Matterhorn Altitude



Olympus Altitude



Vesuvius Altitude

Botanicals



Elderberry Botanicals



Juniper Botanicals



Botanicals



Sandalwood Botanicals

Common



Paint Grade Common

Contour



Archipelago



Plateau Contour

Connoisseur



Caffe Latte Connoisseur



Panna Cotta Connoisseur



Granita Connoisseur



Porcini Connoisseur





Oyster Connoisseur

Crafted Sandstocks



Kingston Crafted Sandstocks



Portland Crafted Sandstocks



Redcliffe Crafted Sandstocks



Windsor Crafted Sandstocks

Dark & Stormy



Lightning Dark & Stormy



Whirlwind Dark & Stormy



Monsoon Dark & Stormy



Zephyr Dark & Stormy



Thunder Dark & Stormy

Desert



Gibson



Red Gum Desert



Sinai Desert

Dry Pressed Architectural



Bennelong Blue Dry Pressed Architectural



Macquarie Blend Dry Pressed Architectural



Monash Grey Dry Pressed Architectural



Bradfield Bronze



Mawson White Dry Pressed Architectural



Silver Shadow Dry Pressed Architectural



Flinders Red Dry Pressed Architectural



McKinlay Brown Dry Pressed Architectural



Tinto Cream Dry Pressed Architectural

Elements



Fossil Elements



Jarosite Elements



Graphite



Rubelite Elements





Silica Foundations



Pilbara Foundations



Stone Foundations

InBrick[™] Core Range (continued)

Highlands



Blackheath Highlands



Leura Highlands

Morada



Ares Morada



Ceniza Morada



Nero Gloss Morada





Gris Morada



Nero Satin Morada





Nero Morada



Rojo Morada

Manhattan



Brooklyn Manhattan



Chelsea Manhattan



Easthampton Manhattan



Tribeca Manhattan

Metallic



Blue Steel Flash Metallic



Mercury Metallic



Nickel Flash Metallic



Pewter Metallic

Nightfall



Haze Nightfall



Midnight Nightfall



Wolf Nightfall

Opaline





Tiger Eye Opaline



Tourmaline Opaline

Origin



Castillo Origin



Mystique Origin



Origin



Townhouse



Townhouse



Hampshire Townhouse



Kent Townhouse



Surrey Townhouse

Simply Hamptons



Breeze Simply Hamptons



Fresh White Simply Hamptons



Sculpted Grey Simply Hamptons

Smooth



Adelaide Red Smooth



Cream Smooth



Red Smooth




Brown Smooth



Smooth



Terracotta Smooth





Pearl Grey Smooth



Volcanic Smooth

Revive



Red Texture Revive

Velour



Brown Velour



Pearl Grey Velour



Red Velour



Terracotta Velour



Volcanic Velour



A limitless palette of colours, textures and sizes

Can't find the brick you want in the Core Range? While we recommend the Core Range, the InBrick Supplementary Range brings more colours, textures and sizes to your project.



Aspect



Glenferr Aspect

Character



Bark Character



Putty Character



Brown Terrain Character



Red Rock Character



Jarrah



Straw Character



Kurrajong Character

Coastal Hamptons



Beach Coastal Hamptons



Gull Grey Coastal Hamptons



Washed White Coastal Hamptons



Driftwood Grey Coastal Hamptons



Montauk Coastal Hamptons

Distinctly Melbourne



Eaglemont
Distinctly Melbourne



Hartland Distinctly Melbourne

Elan





La Mesa



Rouge Elan





Labassa

Essentials



Black Ash Essentials



Gypsy Rose Essentials



Mocha Essentials



Brushwood Essentials



Heathwood

Essentials

Hinterlands



St George Hinterlands



Thredbo

Hinterlands



Emerald Horizon



Mitchell Horizon



Rockhampton Horizon







Grey Stone Lunar



Titanium Metallic

Morada



Ares Linear Morada



Gris Linear Morada





Nero Linear Morada



Rojo Linear



Ceniza Linear Morada

InBrick[™] Supplementary Range (continued)

Naturals



Frost Naturals



Moon Dust Naturals

Pure Linens



Whispering White Pure Linens



Pebble Creek Pure Linens

Pure Velvets



Crickled White Pure Velvets



Warmed Stone



Crushed Grey Pure Velvets

Smooth



Black & Tan



Copper Glow

Urban Essence





Storm



Atrium Urban Essence



Vault Grey Urban Essence



Domino Urban Essence



Melbourne Blue Urban Essence

Zen By Nature



Agave Zen By Nature



Ginseng Zen By Nature



Salt Zen By Nature

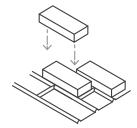




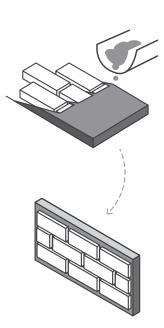
Bringing lasting beauty to an effective construction solution.

InBrick is an inlay brick system that embeds genuine clay brick tiles into precast concrete panels. These precast panels can be for structural or non-structural purposes, depending on the building type

PGH thin brick facings are placed into VersaLiner® single use liner in the desired configuration, a process which is quick and forms perfect courses of brick.



After reinforcing is placed, concrete is poured over the configuration and finished in the normal manner.



When the InBrick panel is erected, the VersaLiner® is stripped from the face and the panels are cleaned. The end result is an InBrick concrete precast panel with an InBrick cast façade.





<u>Click here</u> today how InBrick could elevate the process and end result of your next commercial project.







PGH Bricks & Pavers is part of CSR Limited, the name behind some of Australia and New Zealand's most trusted building industry brands, including Gyprock™ plasterboard,

For more information contact pghbricks.com.au/inbrick inbrick@pghbricks.com.au

© Copyright PGH Bricks & Pavers Pty Limited – all rights reserved 2021. PGHTM, PGH Bricks & PaversTM are registered trademarks of PGH Bricks & Pavers Pty Limited in Australia, other countries or both. Colours shown are indicative only and should not be used for final selection. Products ordered should be chosen from actual samples current at the time of order and are subject to availability. Whilst every effort is made to provide samples, brochures and displays consistent with products delivered to site, they should be viewed as a guide only.

